Bath & North East Somerset Council

Improving People's Lives

Education, Health and Care Plan (EHCPs)
Overview

Bath & North East Somerset Council

Improving People's Lives

22/23 National Headline data

How do you see this improving the timeliness of the issuing of EHC plans?

The Government is also planning to "develop digital requirements for EHCP systems to improve experiences for parents, carers and professionals, reduce bureaucracy and improve our ability to monitor the health of the SEND system."

How effective would a digitised system be in supporting all parties in providing support in your local context?

The Government plans to "create a three-tier alternative provision system, focusing on targeted early support within mainstream school, time-limited intensive placements in an alternative provision setting, and longer-term placements to support return to mainstream or a sustainable post-16 destination."

Due to... low confidence. parents, carers and providers feel they need to secure EHC plans and, in some cases, specialist provision as a means of guaranteeing support.

EHCPs

Up by 9.5% to highest level ever of 4.3% or over half a million young people

53,500

at SEN support.

The number of initial requests was up 23% to 114,500 compared with 93,300 previously

114,500

Pupils with an EHC plan make of all pupils



12,100

NEET, with a further 1,400 of compulsory school age who are not in education

Over 40% of pupils with EHC plans are also FSM, almost double that

for all pupils



Pupils in AP with an EHC plan has dropped from

28.2% to

The number of refusals decreased slightly to 21.9% from 22.3%

highest primary

pupils with an EHC plan and being Electively Home Educated rose again to over

4.000

20

Legislation states that the EHC plan process should take no longer

This year we saw the lowest figure ever since 2015, with only 50.7% of EHC plans issued within the time limit.





17.2%

The total number of pupils with SEN varies across LAs from 5.3% at the lowest to 17.2% at the highest. The top 5 LAs for SEN support are also identified as Education Investment Areas.



SLCN remain the highest primary need of SEN Support at 23.5% with SEMH second with 20%.



Rise in number of pupils with identified SEN to 17.3%. the highest number since the SEND review of 2014 and up 0.7% on last year.





of pupils in AP schools have

SEN support.

The percentage of girls identified as SEN

support has increased to

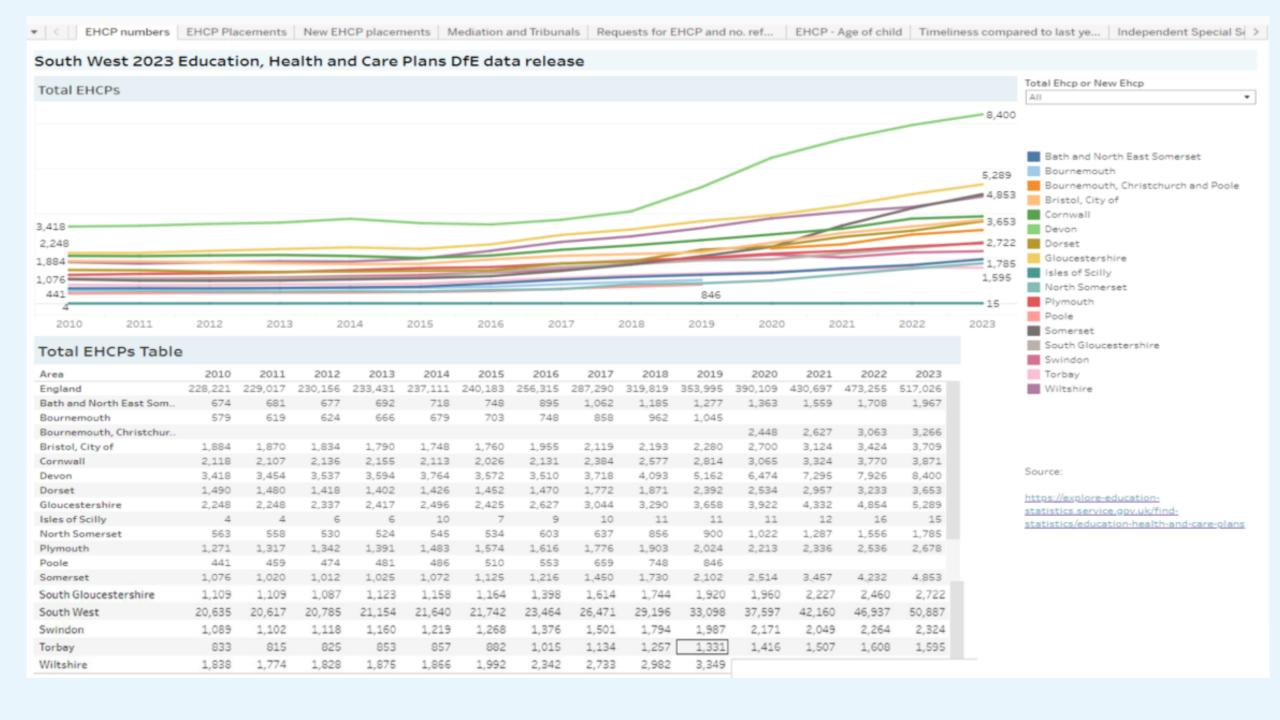
its highest level of 37.2%.

37.5% SEN support are also FSM compared with

For children in need, almost half had SEN compared with 17.2% of the overall pupil population.

Pupils in all social care groups were over twice as likely to have a special educational need (SEN) than the overall pupil population.

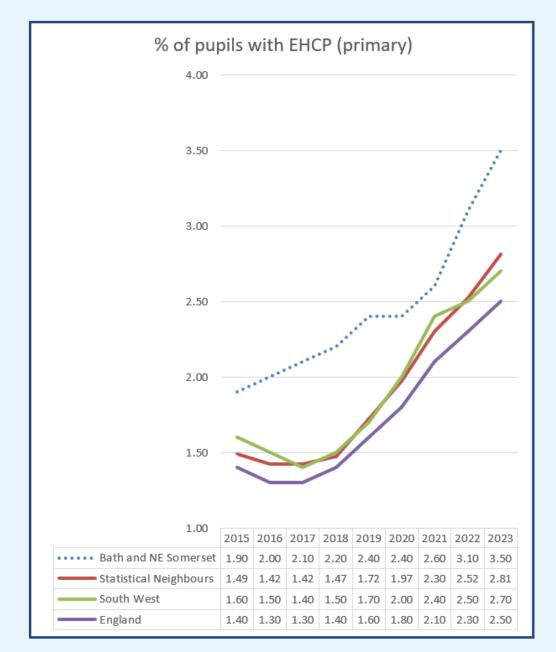


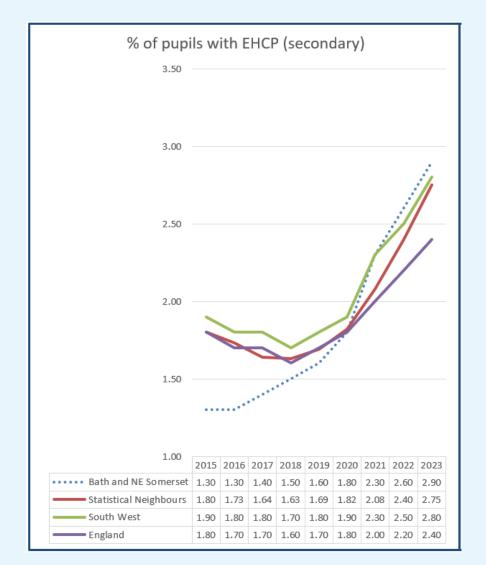


How does our number of EHCPs compare with our neighbours?

Bath & North East Somerset Council

Improving People's Lives





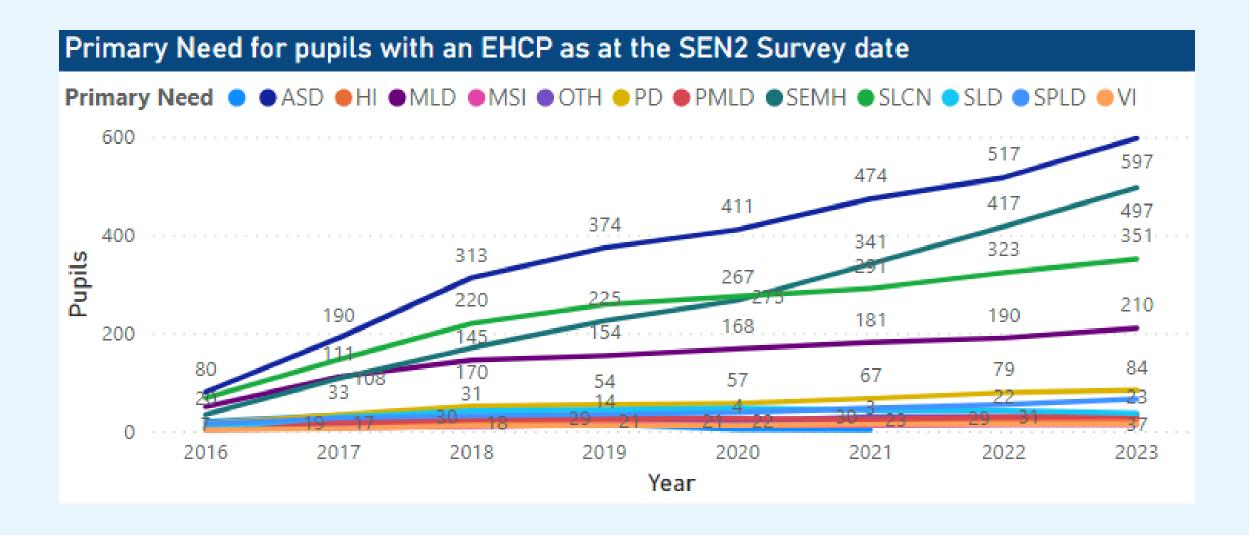
How many requests for assessment do we receive in BANES?





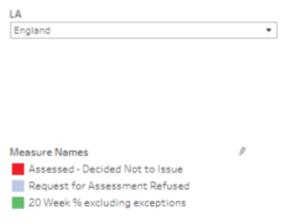


What is the primary need of young people with an EHCP?



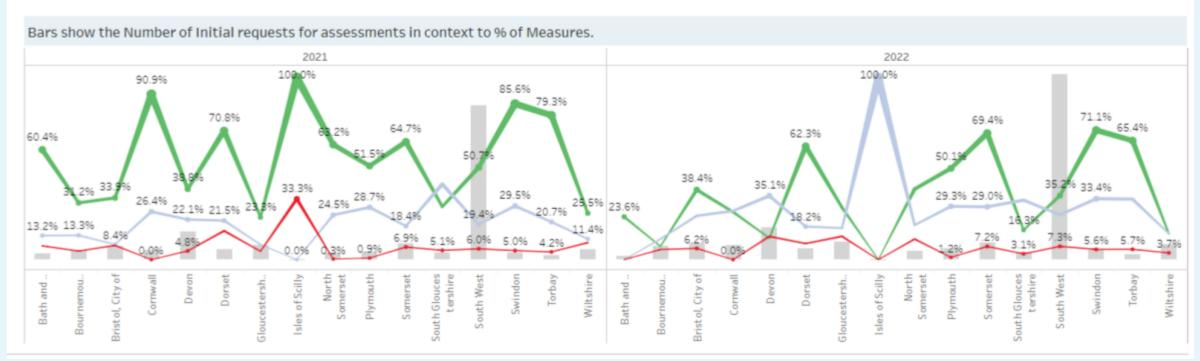
Requests for EHCP, Numbers refused and Issued within 20 weeks %





2022 Headlines

	Request for Assessment Refused		20 Week % excluding exceptions
Bath and North East Som	0.0%	0.096	23.6
Bournemouth, Christchur	11.496	5.6%	7.3
Bristol, City of	24.196	6.2%	38.4
Cornwall	26.8%	0.096	26.2
Devon	35.1%	12.7%	11.8
Dorset	18.2%	8.8%	62.3
Gloucestershire	17.3%	12.8%	28.6
Isles of Scilly	100.0%	0.096	0.0
North Somerset	19.0%	11.3%	38.8
Plymouth	29.3%	1.2%	50.1
Somerset	29.0%	7.2%	69.4
South Gloucestershire	32.7%	3.1%	16.3
South West	24.6%	7.3%	35.2
Swindon	33.4%	5.6%	71.1
Torbay	33.2%	5.7%	65.4
Wiltshire	14.396	3.7%	14.2



How many requests for assessment are granted in BANES?

Bath & North East Somerset Council

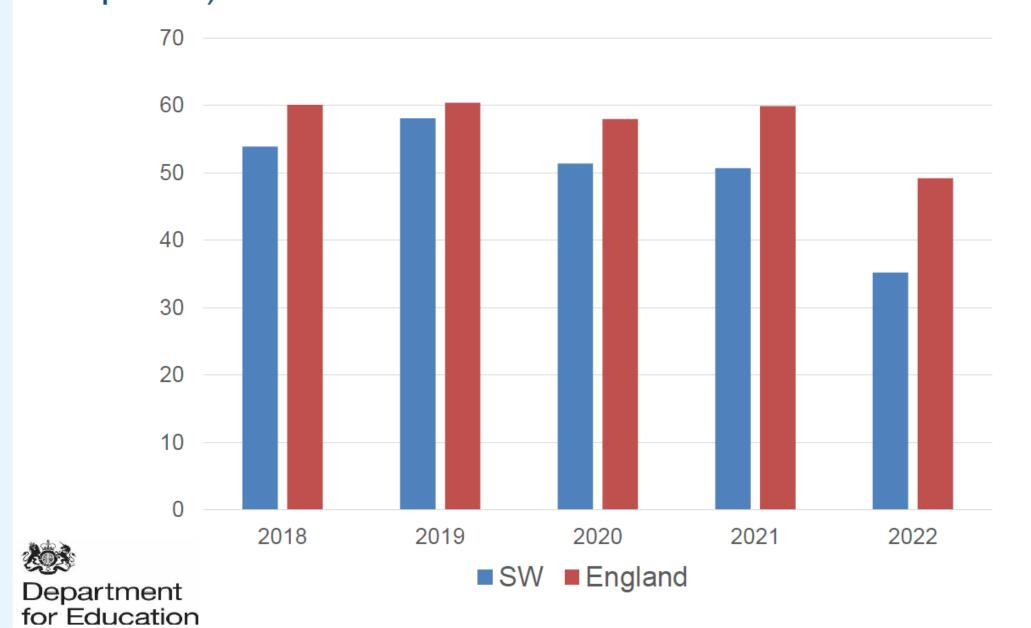
Improving People's Lives



In 2022, 24% of requests were declined in BANES, compared to 22% nationally and 19% in the South West.

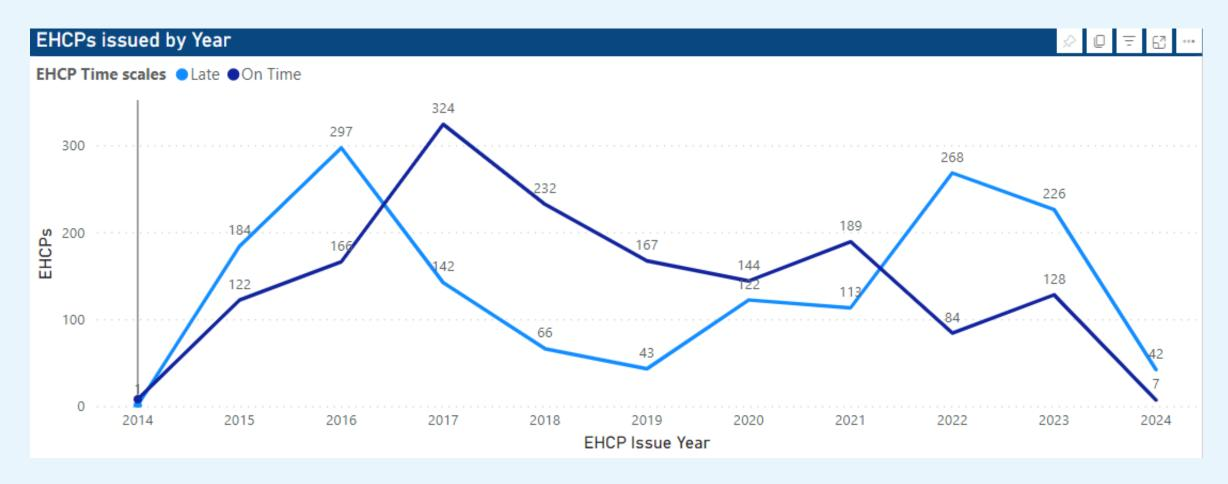
In 2023 33% were declined.
National and regional data is not available for comparison.

Completion of EHC needs assessments within 20 weeks (exc. exceptions) 2018-2022



Improving People's Lives

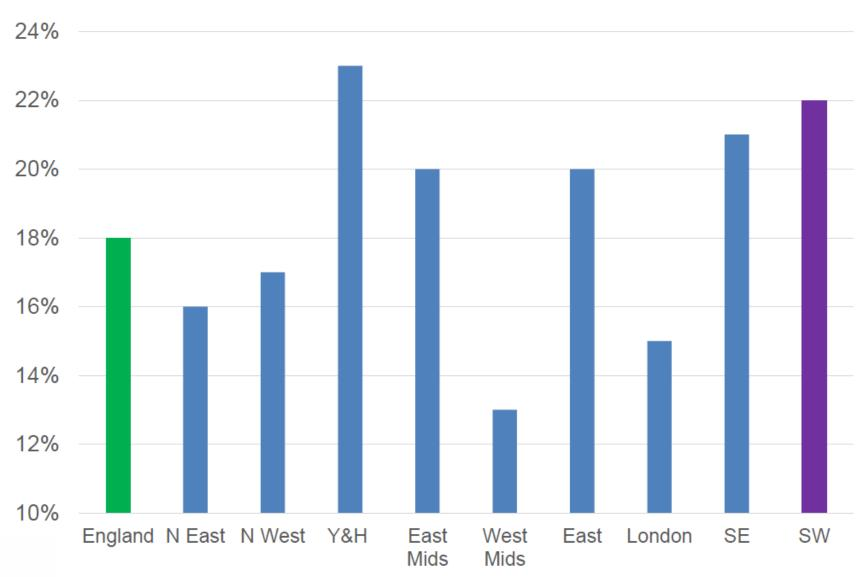
How many of our needs assessments are completed on time?



% increase in specialist placements 2019-2023 – by regions

Bath & North East Somerset Council

Improving People's Lives





Mainstream school % Placements of young people with EHCP (main categories) - Jan 2023 Further education Special school Mainstream school Further education Special school Educated elsewhere NEET Educated elsewhere 2.3% 3.8% England 41.0% 33.1% NEET 40.4% 13.2% 34.1% 1.2% Bath and North East Some. 0.0% Bournemouth 2023 • 6.3% Bournemouth, Christchur. 33.8% 14.1% 38.8% 1.4% 29.4% 0.4% 1.1% 1.1% Bristol, City of Establishment Group 47.3% 22.4% 7.0% 1.2% Cornwall (AII) 43.5% 7.4% 5.2% 14.8% Devon Alternative provis... 2.5% 39.6% 14.8% 31.5% 6.1% Dorset ✓ Educated elsewhere 29.7% 6.0% 13.9% 0.0% Gloucestershire ✓ Further education 6.7% 73.3% 13.3% 6.7% 0.0% Isles of Scilly √ Mainstream school 3.0% 37.9% 33.8% 4.0% North Somerset 19.2% ✓ NEET Plymouth 33.7% 18.6% 27.5% 2.3% 13.6% Non-maintained e... Poole Other 5.0% 41.8% 13.7% 9.4% Somerset √ Special school ▼ INIGILI2FLEGUI 2CUON 15.0% 26.4% 1.9% 42.6% 9.8% South Gloucestershire ✓ NEET 5.3% 3.4% South West 41.8% 14.3% 28.9% Non-maintained e... 1.3% Swindon 45.2% 34.7% Other 39.8% 15.0% 35.7% 5.3% 2.2% Torbay √ Special school Wiltshire 49.9% 15.3% 27.9% 4.2% 1.8% Total